Wilkins v. Watts Backflow Prevention Assembly Pictorial Cross Reference

Large Double Check Valve Assemblies

350A series

Wilkins

Available with NRS, OS&Y, and Butterfly Shut-off Valves in FXF, GXF, FXG or GXG Watts



LF757 series

Available with NRS, OS&Y, and Butterfly Shut-off Valves in FXF, GXF, FXG or GXG



Available with NRS, OS&Y, and Butterfly Shut-off Valves in FXF, GXF, FXG or GXG



and OS&Y in FXF only

Available with NRS





Available with NRS and OS&Y in FXF only

LF774 series

Large Double Check Valve Assemblies "N" Pattern

Wilkins Watts



Available with NRS, OS&Y, and Butterfly Shut-off Valves in FXF, GXF, FXG or GXG



LF757N series

Available with NRS, OS&Y, and Butterfly Shut-off Valves in FXF, GXF, FXG or GXG

Large Double Check Detector Assemblies

Wilkins



350ADA Series

Available with PI, OS&Y, and Butterfly Shut-off Valves in FXF, GXF, FXG or GXG

LF757DCDA Series

Watts

Available with
OS&Y, and Butterfly
Shut-off Valves in
FXF, GXF, FXG or
GXG

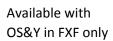


350ASTDA Series

Available with PI, OS&Y, and Butterfly Shut-off Valves in FXF, GXF, FXG or GXG



LF709DCDA Series





LF774DCDA Series

Available with OS&Y in FXF only



Available with OS&Y in FXF only

LF007DCA 2-1/2" & 3"

Large Double Check Detector Assemblies "N" Pattern

Wilkins



Available with PI, OS&Y, and Butterfly Shut-off Valves in FXF, GXF, FXG or GXG

Watts



Available with OS&Y, and Butterfly Shut-off Valves in FXF, GXF, FXG or GXG

LF757NDCDA Series

Large Reduced Pressure Principle Assemblies

Wilkins



375A Series

Available with NRS, OS&Y, and Butterfly Shut-off Valves in FXF, GXF, FXG or GXG

Watts



LF957 Series

Available with NRS, OS&Y, and Butterfly Shut-off Valves in FXF, GXF, FXG or GXG

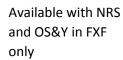


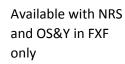
375AST Series

Available with NRS, OS&Y, and Butterfly Shut-off Valves in FXF, GXF, FXG or GXG



LF909 Series







LF994 Series

Large Reduced Pressure Principle Assemblies "N" & "Z" Pattern

Wilkins Watts



Available with NRS, OS&Y, and Butterfly Shut-off Valves in FXF, GXF, FXG or GXG



Available with NRS, OS&Y, and Butterfly Shut-off Valves in FXF, GXF, FXG or GXG

475 Series

LF957N & Z Series



Available with NRS, OS&Y, and Butterfly Shut-off Valves in FXF, GXF, FXG or GXG

Large Reduced Pressure Detector Assemblies

Wilkins



Available with PI, OS&Y, and Butterfly Shut-off Valves in FXF, GXF, FXG or GXG

Available with PI,

Shut-off Valves in FXF, GXF, FXG or

GXG

OS&Y, and Butterfly

375ADA Series





375ASTDA Series

Watts



LF957RPDA Series

Available with OS&Y, and Butterfly Shut-off Valves in FXF, GXF, FXG or GXG



LF909RPDA Series

Available with OS&Y in FXF only



LF994RPDA Series

Available with and OS&Y in FXF only

Large Reduced Pressure Detector Assemblies "N" & "Z" Pattern

Wilkins Watts



475DA series

Available with PI, OS&Y, and Butterfly Shut-off Valves in FXF, GXF, FXG or GXG



LF957RPDA N & Z Series

Available with OS&Y, and Butterfly Shut-off Valves in FXF, GXF, FXG or GXG



475DAV Series

Available with PI, OS&Y, and Butterfly Shut-off Valves in FXF, GXF, FXG or GXG

Small Double Check Valve Assemblies

Wilkins



350XL Series 3/4" - 1"



350XL Series 1-1/4" - 2"



950XLT2 Series

Watts



LF719 Series



LF007 Series

Small Double Check Detector Assemblies

Wilkins



Available with 2" OS&Y Threaded Connections

Watts



Available with 2"
OS&Y Threaded
Connections. 21/2" and 3"
available with OS&Y
Flanged
Connections

950XLTDA



Available with 2"
Butterfly Valves
with 2" Threaded
Connections.
Available with and
without
Supervisory
Switches

950XLTDABFSS

LF007DCDA Series

Small Reduced Pressure Principle Assemblies

Wilkins



375XL Series 1/2" - 1"



375XL Series 1-1/4" - 2"



975XL2 Series 1/4" - 1/2"



975XL2 3/4" - 2"

Watts



LF919 Series



LF909 Series



LF009 Series

Pressure Vacuum Breakers

Wilkins



420XL Series

Watts



LF800 Series

Spill Resistant Vacuum Breakers

Wilkins



460XL Series

Watts



LF008 Series